Q3 2021

- Sales and margin increase
- Key acquisition in Germany
- Positive outlook

Audiocast, Nov 9th, 2021 Erik Stenfors, CEO Lars Åkerblom, CFO



AGENDA

- \rightarrow Strategy recap
- \rightarrow Q3 Highlights
- \rightarrow Acquisition of Beyers
- $\rightarrow\,$ Financials: Q3 and Beyers
- ightarrow Outlook
- \rightarrow Q&A



Strategy recap

- → Since the launch, Aug 2008, HANZA has grown rapidly towards sales of SEK 2 bn in the Nordic market.
- → The next step, Aug 2019, was to establish HANZA in Europe's largest economy, Germany.
- \rightarrow The pandemic began in 2020, and HANZA's largest customer lost half of its volume.
- \rightarrow The market in Germany then suffered a severe shutdown.

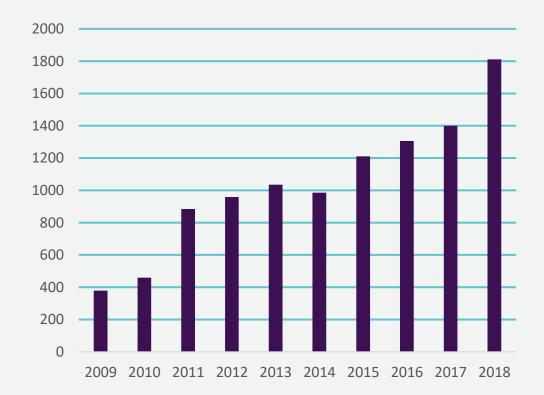
Analysis 2020

The market will return and the need for HANZA's offer will increase.

 \rightarrow In the meantime, execute a major activity plan: "Roadmap 2021".

3

HANZA annual sales 2009-2018 (MSEK)





Roadmap 2021



4

HANZA develops its operations in Sweden Jun. 9, 2021



HANZA expands in Germany – acquires electronics manufacturer Oct. 26, 2021



HANZA builds new production facility in Estonia Dec. 18, 2020







HANZA expands in Finland with new acquisition Mar. 18, 2021



HANZA develops its operations in China Sep. 9, 2021

Q3 Highlights

Continued work with Roadmap 2021

 \rightarrow Our organization – a fundamental tool for the rapid development.

Prioritized group areas

- \rightarrow Global HR a permanent focus area.
- \rightarrow Sustainability analysis on supply-chains.
- \rightarrow Strengthening information security.

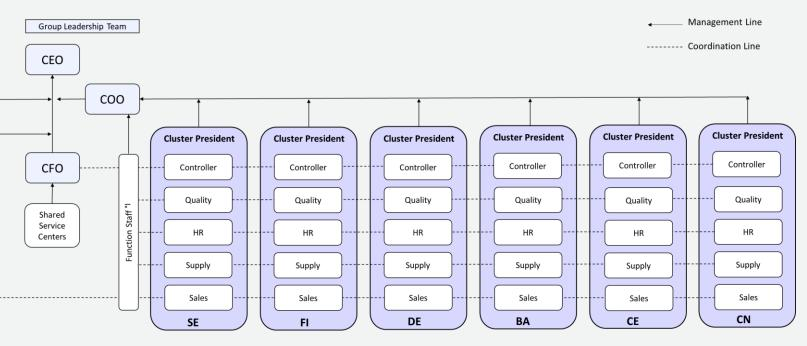
A strong market situation

- \rightarrow Trend towards local complete manufacturing.
- \rightarrow Sales/order growth in the Nordic market.
- \rightarrow Order growth in Germany.

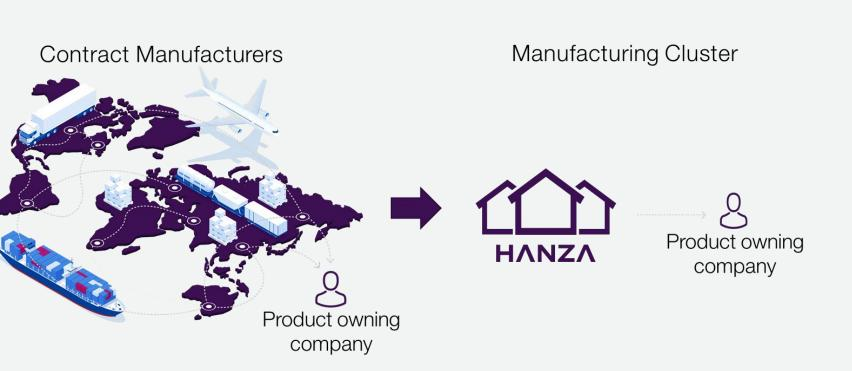
A harsh material situation

- \rightarrow Material situation impacting sales and earnings.
- \rightarrow Navigating comparably well in the shortage situation.





A decentralized, modular and scalable organization



A global, complex supply-chain vs. HANZA



Helmut Beyers GmbH ("Beyers") A model acquisition on Oct. 25th, 2021

HANZA in Remscheid, east of Düsseldorf, offering product development, manufacturing of mechanics, electronics and final assembly.

Beyers in Mönchengladbach, west of Düsseldorf, offering EMS (electronics manufacturing services).

- → A state-of-the-art manufacturer in a modern
 6,000 sqm leased production plant (built in 2009).
- → Family-owned company, founded in 1985, today
 150 employees under a modern company culture
- \rightarrow A good customer portfolio although temporarily hit by the pandemic. Sales is expected at 18 MEUR in 2021.

Not only an acquisition. A restart of the expansion in Germany.



 $\begin{array}{c}
\mathbf{G} \\
\mathbf{a} \\
\mathbf$



6

General strategic acquisition parameters

- Geography
- Technology
- Management / culture
- Customer base



P&L: Organic growth and margin increase

General

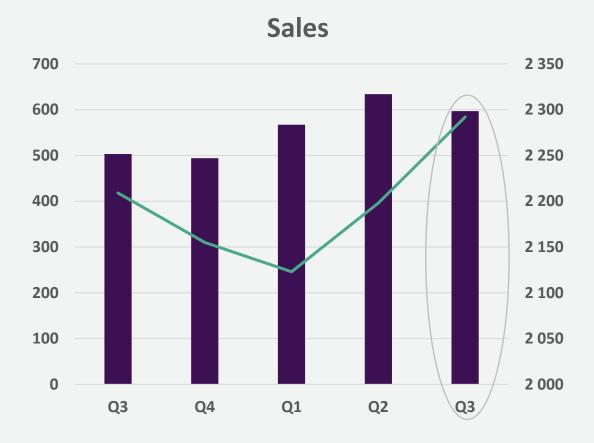
- \rightarrow The material shortage situation reduced sales and earnings in Q3.
- \rightarrow HANZA has a seasonal variation; Sales and earnings are lowered in the third quarter due to the holiday period.

Sales

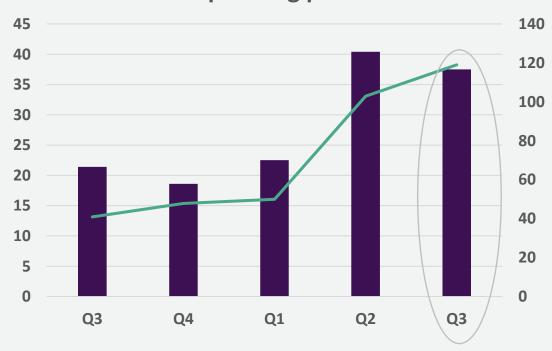
- \rightarrow Net sales y-y up 19% to 597 MSEK (503).
- → Organic growth adjusted for acquisitions and exchange rate changes is approx. 12%. Certain customer areas still lowers this figure.
- \rightarrow Sales rolling 12-months: 2, 292 MSEK.

Earnings

- \rightarrow Operating profit (EBITA) 37.5 MSEK (21.4), margin 6.3% (4.3).
- \rightarrow Operating profit rolling 12-months: 119 MSEK, margin 5.2%



Operating profit



Purple = Quarterly figure
Green = Rolling 12 months



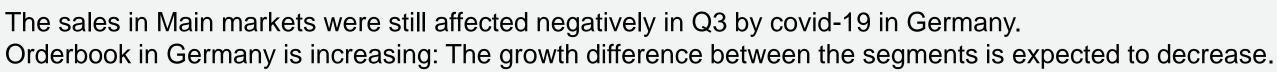
Segments: Temporary imbalance due to material challenges

Segment Main markets

- \rightarrow Net sales up 19% to 315 MSEK (266). 6% organic growth excl. acquisitions and exchange rate changes.
- \rightarrow Operating profit 29.8 MSEK (11.4), margin 9.5% (4.3%)


Segment Other markets

- \rightarrow Net sales up 19 % to 282 MSEK (237) 20 % organic growth excl. acquisitions and exchange rate changes.
- Operating profit 9.5 MSEK (10.2), margin 3.4% (4.3%) \rightarrow



The operating margin is significantly affected by the current material challenges, mainly in Other markets. Challenges will be more even between the clusters: The margin difference between the segments is expected to decrease.







Financial KPIs: Stock increase, solid financial situation

Cash-flow

The unique shortage situation calls for additional stock, which causes a negative cash-flow for Q3. Activities are made to return to the normal positive, strong cash-flow.

Net debt

A moderate y-y operational net debt increase (48 MSEK) given all cluster activities, one acquisition and a full investment program. The financial situation in HANZA stays solid and made it possible to pay the last acquisition in cash.

EPS

Earnings per share continues to improve significantly. EPS for the period Q1-Q3 amount to SEK 1.56 (-0.19).

9

MSEK)	2021.09.30	2020.09.30
Equity	559	490
Equity/Asset ratio	32%	32%
Cash-flow operations (Q3)	-19	26
Cash	49	110
Operating net debt	373	325
EBITDA (Q3)	59	38
EPS (Q3, SEK)	0.56	0.20



Helmut Beyers GmbH Transaction details and financial impact

- → Purchase price set to the equity of Beyers, approx. 2.7 MEUR. Paid in cash.
- \rightarrow Additional purchase price as part of the increased sales in FY 2022 and 2023. Maximum 2.5 MEUR.
- → Transaction & integration estimated to approx. 1 MEUR, mainly charged to the fourth quarter of 2021.
- → Beyers sales 2021 estimated to 18 MEUR, 10% down from 2020 due to the pandemic. Beyers' result also negatively affected, currently running at zero margin.
- \rightarrow Net debt (prior to IFRS adjustments) in Beyers is approx. 4.5 MEUR.

Beyers is expected to have a positive financial effect on HANZA's growth and profitability already in 2022.



Ga Ga a → → → →



General strategic acquisition parameters

- Geography
- Technology
- Management / culture
- Customer base



Summary and Outlook

\rightarrow Successful quarter

Substantial sales and margin increase, despite challenging material shortages.


\rightarrow Important strategic acquisition

Restart of the German expansion.


\rightarrow Positive outlook

A strong market position, and Roadmap 2021 has created good conditions for further profitable growth.





ALLYOUNEED Is one



Disclaimer

This presentation and the information contained herein are being presented by HANZA Holding AB (publ) (the "Company"). By attending a meeting where this presentation is presented, or by reading this presentation, you agree to be bound by the following limitations and notifications. This presentation does not constitute an offer or invitation to purchase or subscribe for any securities and does not constitute any form of commitment or recommendation on the part of the Company. This presentation does not purport to be all-inclusive or to contain all the information that prospective investors may desire in analyzing and deciding whether or not to hold or transact in any of the Company's securities. Furthermore, recipients of this presentation as advice relating to legal, taxation, financial or other matters and are advised to consult their own professional advisors concerning the acquisition, holding or disposal of any of the Company's securities. Certain information contained in this presentation has been obtained from published sources prepared by other parties that the Company has deemed to be relevant.

Neither the Company nor any other person assumes any responsibility whatsoever and makes no representation or warranty, express or implied, for the contents of this presentation, including its accuracy, completeness or verification for any other statement made or purported to be made by any of them, or on their behalf. Nothing in this presentation is, or shall be relied upon as, a representation or promise made, whether as to the past, present or future. Accordingly, no responsibility is accepted by the Company, its subsidiaries or associates or any of their directors, officers, employees or agents, in respect thereof.

This presentation contains forward-looking statements that reflect the Company's current views with respect to certain future events and potential financial performance. While the Company believes that the expectations reflected in such forward-looking statements are reasonable, no assurance can be given that such expectations will materialize. Accordingly, results could differ materially from those set out in the forward-looking statements as a result of various factors. To the extent that this presentation contains opinions, estimates, forecasts or other forward-looking statements, no guarantees or undertakings that these are correct or complete are given by the Company or any of its members, advisors, officers or employees or any other person. Forecasts and assumptions which are subject to economic and competitive uncertainty are outside such person's control and no guarantee can be given that projected results will be achieved or that outcomes will correspond with forecasts.

Information in this presentation may be changed, added to or corrected without advance notification. The Company does not undertake any obligation to publicly update or revise any information contained herein. This presentation as well as any other information provided by or on behalf of the Company shall be governed by Swedish law. The courts of Sweden, with the District Court of Stockholm as the first instance, shall have exclusive jurisdiction to settle any conflict or dispute arising out of or in connection with this presentation or related matters.